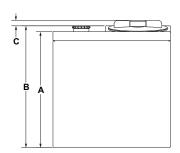


## **Specification Sheet**

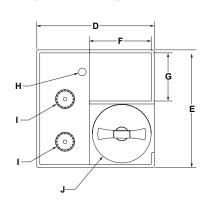
## **DOUBLE WALL SQUARE TANK-IN-TANK** MODEL SQ-[]-MD

SS130401.B 11/18





SQ-2030-MD / SQ-4050-MD

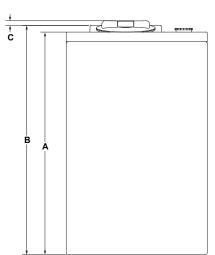




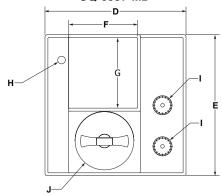
KEY	DESCRIPTION								
SQ-[ ]-MD	TANK: Constructed of medium density natural white polyethylene with built-in secondary containment. Top molded with pump pad and bulkhead style 2" NPT fittings for mixer mount and level sensor. Standard 8" vented manway for ease of filling.								
SQ-[ ]-MD-BLUE	<b>TANK:</b> Constructed of medium density blue polyethylene with built-in secondary containment. Top molded with pump pad and bulkhead style 2" NPT fittings for mixer mount and level sensor. Standard 8" vented manway for ease of filling.								

NOTE: Place gallons inside [ ] for complete part number.

Tanks available in other colors. Please consult the factory for assistance.



**SQ-6587-MD** 



MODEL	DESCRIPTION	Α	В	С	D	E	F	G	Н	1	J	WEIGHT
SQ-2030-MD	20 gallon tank with 30 gallon basin package	19 3/4"	20 3/4"	15/16"	20"	20"	10 9/16"	8 3/16"	1 5/16"	2" FNPT	8" vented manway	35 lbs.
SQ-4050-MD	40 gallon tank with 50 gallon basin package	31 3/4"	32 3/4"	15/16"	20"	20"	10 9/16"	8 3/16"	1 5/16"	2" FNPT	8" vented manway	55 lbs.
SQ-6587-MD	65 gallon tank with 87 gallon basin package	37 7/8"	39"	13/16"	24"	24"	11 11/16"	12"	1 5/16"	2" FNPT	8" vented manway	73 lbs.

Note: All dimensions are ± 1/8". All weights are approximate. All dimensions are subject to change without notice. All volumes are ± 5%.